



DYNAMIC SOLUTIONS INNOVATION

Since 1984 Digger
Specialties, Inc. (DSI) has
been manufacturing
quality products for the
fence and building
products industry.

At DSI we are continually working to provide solutions through innovative product development and design to bring the best products to our customers, the marketplace and the home owner.

Polyvinyl Fence Systems offers privacy, semi-privacy, picket, ornamental, and post & rail designs.



Digger Specialties, Inc. is proud to offer one of the strongest warranties in the industry. Our Aluminum Lifetime Limited Warranty and our Vinyl Transferrable Lifetime Limited Warranty demonstrates our faith in our product and our commitment to you.

Visit diggerspecialites.com to view and register a DSI warranty.



Digger Specialties, Inc. is proud to be an American company manufacturing quality American made products at our plants in Indiana, North Carolina, Georgia, and Missouri.



DSI is proud to be an environmentally aware company that continues to update our practices to reduce our carbon footprint. DSI consistently recycles our

cardboard, wood, steel banding, zinc die cast, and heat shrink scrap. DSI also utilizes both aluminum and vinyl extrusions that contain recycled content.

contain recycled content.

DSI is pleased to support our community by outsourcing a portion of our packaging functions to a local company that provides meaningful employment to individuals with disabilities.




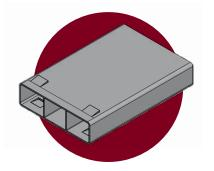
TABLE OF CONTENTS

Features & Benefits	2
Colors	3
Privacy Fence	4 - 7
Designer Fence	8 – 9
Semi-Privacy Fence	10 – 11
Picket Fence	12 - 13
Ornamental Fence	14
Post & Rail Fence	15
Gates and Gate Hardware	16 - 20
Accessories	21

FEATURES & BENEFITS

Notched Rails and Snap Buttons

Our Notched Rails and Snap Button systems lock rails into place providing a sturdy, durable rail for your fence.




Low Maintenance

Polyvinyl Fence offers a low maintenance solution to your outdoor living area. Both our vinyl and aluminum are easy to clean and maintain and both come with a weathering warranty.



Matching Walk Gates

All our Polyvinyl Fence styles have matching aluminum reinforced walk gates to accent your fence. Gates are available in both single and double gate options.



Lifetime Limited Warranty

DSI offers one of the best warranties in the industry. All Polyvinyl Fence products are covered by either our Aluminum Lifetime Limited Warranty or our Vinyl Transferrable Lifetime Limited Warranty offering you peace of mind in your investment.





Pool Code Approved



Polyvinyl Fence combines safety with style. Fence models marked with this symbol

comply with ASTM F2409 and 1908 pool codes for height and spacing. Always check with your local building code authority as local codes may differ.



VINYL COLORS

DSI Vinyl Products are available in six colors. Our Mocha, Antique Beige, Cottage Grey, and Sienna colors are available for **select** products. Please see individual product pages for availability.

Colors shown are a close representation of the true color. Please consult actual samples for accurate colors.











48", 60", 72", 84", 96"






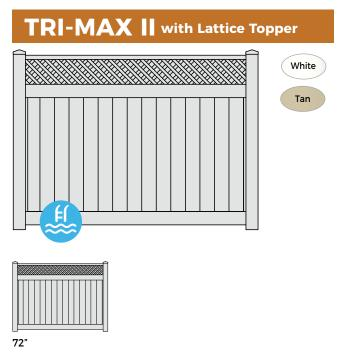





Polyvinyl Privacy Fence offers privacy and security for your outdoor living space while offering styles and colors to enhance your yard. Whether you are protecting your family and pets or creating a secluded space for your pool our Privacy Fence will ensure your outdoor living space is safe and beautiful.







PRIVACY STYLES



PRIVACY STYLES



SPECIFICATIONS

Styles	Infill Colors	Heights	Racking	Section Width	Infill Size	Rails	Post Size	Standard Post Cap
Kingston	White Tan Mocha	48", 60", 72" 84", 96" w/Aluminum Reinforced Mid-Rail	2" Standard Optional 7° Rackable Section (12" per 8' Section)	8' Per Ft. Section Widths Available	7/8" x 11.28" Snap Lock Tongue & Groove 1-3/8" Square Vertical Accent w/3-1/2" Spacing	1-3/4" x 5-1/2" Aluminum Reinforced Bottom Rail	5" x 5"*	Flat Cap
Majestic II	White Tan	48", 60", 72" 84", 96" w/Aluminum Reinforced Mid-Rail	2"Standard Optional 7º Rackable Section (12" per 8' Section)	8' Per Ft. Section Widths Available	7/8" x 11.28" Snap Lock Tongue & Groove 1-7/8" Diagonal Lattice	1-3/4" x 3-1/2" Top Deco Rail 1-3/4" x 5-1/2" Mid Deco Rail 2" x 7" Deco Bottom Rail with Aluminum Reinforcement	5" x 5"*	Flat Cap
Superior	White Tan Mocha	48", 60", 72" 84", 96" w/Aluminum Reinforced Mid-Rail	2" Standard Optional 7° Rackable Section (12" per 8' Section)	8' Per Ft. Section Widths Available	7/8" x 11.28" Snap Lock Tongue & Groove	1-3/4" x 5-1/2" Aluminum Reinforced Bottom Rail	5"x 5"*	Flat Cap
Superior II	White Tan Mocha Antique Beige Cottage Grey	48", 60", 72" 84", 96" w/Aluminum Reinforced Mid-Rail 48", 60", 72"	2"Standard Optional 7º Rackable Section (12" per 8' Section)	8' Per Ft. Section Widths Available 8' Per Ft. Section	7/8" x 11.28" Snap Lock Tongue & Groove 7/8" x 6" Tongue & Groove	2"x7" Aluminum Reinforced Bottom Rail 2"x7" Aluminum Reinforced	5" x 5" 5" x 5"	Flat Cap
	Sienna			Widths Available		Bottom Rail		
Tri-Max II	White Tan Mocha	48", 60", 72" 84", 96" w/Aluminum Reinforced Mid-Rail	10" Standard	8'	7/8" x 6" Snap Lock Tongue & Groove	1-1/2" x 5-1/2" Aluminum Reinforced Bottom Rail	5" x 5"*	Flat Cap
Tri-Max II with Vertical Topper	White Tan Mocha	60", 72" 84" w/Aluminum Reinforced Mid-Rail	10" Standard	8'	7/8" x 6" Snap Lock Tongue & Groove 7/8" x 1-1/2" Vertical Accent w/4-1/8" Spacing	1-3/4" x 3-1/2"Top Rail 1-1/2" x 5-1/2" Mid and Bottom Rail. Bottom Rail includes Aluminum Reinforcement	5" x 5"*	Flat Cap
Tri-Max II with Lattice Topper	White Tan	72"	10" Standard	8'	7/8" x 6" Snap Lock Tongue & Groove	1-1/2" x 5-1/2" Aluminum Reinforced Bottom Rail	5"x 5"	Flat Cap

^{*}Aluminum Stiffeners Required in All Line & End Posts for 84" & 96" Heights.



Reinforced Bottom Rail Prevents Sagging on Superior and Kingston Models.



Reinforced Bottom Rail Prevents Sagging on Superior II, Majestic II, and all Tri-Max II Models.

DESIGNER

NARROW VERTICALS





48", 60", 72" with 6" Verticals





48", 60", 72" with 11.28" Verticals

SPECIFICATIONS

Style	Infill Colors	Heights	Racking	Section Width	Infill Size	Rails	Post Size	Standard Post Cap
Designer	White Tan Mocha	48", 60", 72"	2"Standard Optional 7° Rackable Section (12" per 8' Section)	8' Per Ft. Section Widths Available	7/8" x 11.28" Snap Lock Tongue & Groove	1-1/4" x 5-1/2"	3" x 5"	Flat Cap
	Antique Beige Cottage Grey Sienna	48", 60", 72"	10" Standard	8' Per Ft. Section Widths Available	7/8" x 6" Tongue & Groove	1-1/4" x 5-1/2"	3" x 5"	Flat Cap



Designer Fence offers the privacy of a vinyl infill with the durability and aesthetics of a powder coated aluminum fence. The aluminum frame of Designer Fence is available in 12 standard AAMA 2604 colors and six vinyl infill colors. Designer Fence is a perfect way to protect your pool, hot tub, patio and yard.

ALUMINUM FRAME AND COMPONENT COLORS



IN-FILL COLORS





Line and End Post Cap




Corner Post Cap



Posts and Rails can be ordered separately for use with your own in-fill

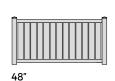
SEMI-PRIVACY

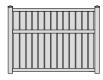




48". 60". 72"







60", 72"





60", 72"



Dynasty Aluminum Reinforced Bottom Rail



Prestige and Princeton Aluminum Reinforced Bottom Rail



Our Semi-Privacy fence provides the same security as our privacy fence while allowing airflow through your fence. Our Semi-Privacy fence is available in three different styles to provide the perfect mix of style and seclusion for your outdoor space. Each of our Semi-Privacy fence styles are Pool Code approved.

SPECIFICATIONS

Style	Colors	Heights	Racking	Section Width	Vertical Size	Rails	Post Size	Standard Post Cap
Dynasty	White Tan	48", 60", 72"	3" Standard	8' Per Ft. Section Widths Available	7/8" x 6" Verticals w/15/16" Spacing 1-7/8" Diagonal Lattice	1-3/4" x 5-1/2" Aluminum Reinforced Bottom Rail	5" x 5"	Flat Cap
Prestige	White Tan Mocha	48", 60", 72"	3" Standard	8' Per Ft. Section Widths Available	7/8" x 6" Verticals w/7/8" Spacing	1-3/4" x 3-1/2" Aluminum Reinforced Bottom Rail	5" x 5"	Flat Cap
Princeton	White Tan Mocha	48", 60", 72"	4" Standard	8' Per Ft. Section Widths Available	7/8" x 6" & 7/8" x 1-1/2" Alternating Verticals w/1-1/16" Spacing	1-3/4" x 3-1/2" Aluminum Reinforced Bottom Rail	5" x 5"	Flat Cap





PICKET





Straight 36", 42", 48"



Concave 36", 42", 48"






48", 60", 72"






Straight 36", 42", 48"



Concave 36", 42", 48"




Convex 36", 42", 48"






Straight 48", 60", 72"



Concave

48", 60", 72"

t 72"




Convex 48", 60", 72"




There is nothing more Americana then a white Picket Fence. Polyvinyl Picket Fence provides a decorative boundary for your yard without blocking your view. Picket Fences are a stylish addition to both your front and back yards.

SPECIFICATIONS


Style	Colors	Heights	Racking	Section Width	Vertical Size	Rails	Post Size	Standard Post Cap
Good Neighbor	White Tan Mocha	36", 42", 48"	3" Standard	8′	7/8"x 3" Pickets w/3-11/16" Spacing	1-3/4" x 3-1/2" Aluminum Reinforced Bottom Rail	4" x 4"	Flat Cap
Remington	White Tan Mocha	48", 60", 72"	6" Standard	8' Per Ft/In Section Widths Available	1-3/8" x 1-3/8" Pickets w/1-15/16" Spacing	1-3/4" x 3-1/2" Aluminum Reinforced Bottom Rail	5" x 5"	Trim Cap
Sterling	White Tan Mocha	36", 42", 48"	24" Standard	6' Per Ft/In Section Widths Available	7/8" x 3" Pickets w/1-3/4" Spacing	1-3/4" x 3-1/2"	4" x 4"	Gothic Cap
Supreme	White Tan Mocha	48", 60", 72"	24" Standard	8' Per Ft/In Section Widths Available	7/8" x 3" Pickets w/1-11/16" Spacing	1-1/2" x 5-1/2"	5" x 5"	Gothic Cap



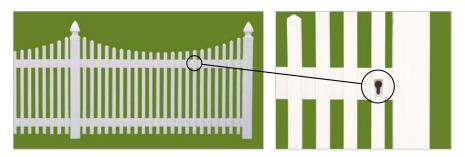
Good Neighbor Bottom Rail H-Channel Aluminum Reinforcement




Good Neighbor Notched Pickets



Good Neighbor Hidden Screw Top Rail Support Center Picket



Patented Hidden Picket Attachment For Supreme and Sterling Picket Fencing (Internal View) No Unsightly Screws or Cap Plugs



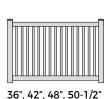
Supreme and Sterling Dog Ear Picket Cap

ORNAMENTAL

The timeless beauty of our ornamental vinyl fence designs adds a touch of elegancy to your yard. Both Colonial and Good Neighbor styles add security to both your front and back yard while offering a stylish addition to your home.



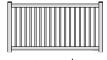






60", 72"

NOTE: Bottom Rail Aluminum Reinforced for 50 ½", 60", and 72" Colonial Heights



36", 42", 50-1/2"

SPECIFICATIONS

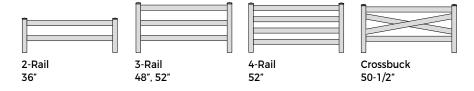
Style	Colors	Heights	Racking	Section Width	Vertical Size	Rails	Post Size	Standard Post Cap
Colonial	White Tan Mocha	36", 42", 48", 50-1/2"	6" Standard	6' Per Ft. Section Widths Available	7/8" x 1-1/2" Verticals w/2-15/16" Spacing	1-3/4" x 3-1/2" 50-1/2" Includes Aluminum Reinforced Bottom Rail	4" x 4"	Flat Cap
	White Tan Mocha	60", 72"	3" Standard	6' Per Ft. Section Widths Available	7/8" x 1-1/2" Verticals w/2-15/16" Spacing	1-3/4" x 3-1/2" Aluminum Reinforced Bottom Rail	4" x 4"	Flat Cap
Good Neighbor Yard	White Tan Mocha	36", 42", 50-1/2"	6" Standard	8'	7/8" x 1-1/2" Verticals w/3-11/16" Spacing	1-3/4" x 3-1/2" Aluminum Reinforced Bottom Rail	4" x 4"	Flat Cap



POST & RAIL

Post and Rail fence offers simplicity and open design for your landscape. Polyvinyl Post and Rail fence includes 2, 3, and 4 rail styles as well as the Crossbuck style.





SPECIFICATIONS

Style	Colors	Heights	Section Width	Rails	Rail Spacing	Post Length	Post Size	Standard Post Cap
2-Rail	White, Tan, Mocha	36"	8′	1-1/2" x 5-1/2"	10-1/2"	5′, 5-1/2′	5" x 5"	Flat Cap
3-Rail	White, Tan, Mocha White, Tan	48", 52" 52"	8' 8'	1-1/2" x 5-1/2" 2" x 6"	10-1/2"	6-1/2', 7', 7-1/2' 7', 7-1/2"	5" x 5" 5" x 5"	Flat Cap
4-Rail	White, Tan, Mocha White, Tan	52" 52"	8'	1-1/2"x 5-1/2" 2"x 6"	6-1/2" 6-1/2"	7', 7-1/2' 7', 7-1/2'	5" x 5" 5" x 5"	Flat Cap
Crossbuck	White, Tan, Mocha	50-1/2"	8′	1-1/2" x 5-1/2"		7'	5" x 5"	Flat Cap


STANDARD GATES

WALK GATES

		Sing	gle Gat	e Open	ing Wic	iths	Dou	ble Gat	te Opei	ning Wi	dths
	Gate Style	36"	42"	48"	60"	72"	72"	84"	96"	120"	144"
	Designer	~	~	~	~	~	~	~	~	~	~
	Kingston	~	~	~	~	~	~	•	~	•	•
	Majestic II	•	•	•	•	•	•	•	•	•	•
асу	Superior	•	•	•	•	•	•	•	•	•	•
Privacy	Superior II	•	•	•	•	•	•	•	•	•	•
	Tri-Max II	•	•	•	•		•	•	•	•	
	Tri-Max II w/Vertical Topper	~	~	~	•		~	•	~	•	
	Tri-Max II w/Lattice Topper	~	~	~	~		~	~	~	~	
ıcy	Dynasty	•	•	•	•	•	•	•	•	•	~
Semi-Privacy	Prestige	•	•	•	•	•	•	•	•	•	•
Se	Princeton	•	•	•	•	•	•	•	•	•	•
	Good Neighbor			•	•	•			•	•	•
Picket	Remington	•	•	•	•	•	•	•	•	•	•
Pic	Sterling	~	~	~	~	~	~	•	~	•	•
	Supreme	•	~	~	•	~	~	•	~	•	•
nental	Colonial	•	•	•	•	•	•	•	•	•	•
Ornamental	Good Neighbor Yard	~	~	~	~	~	~	~	~	~	•



Aluminum Reinforced Frame



Removable Center Post is Recommended on Double Gates.



Each of our Polyvinyl fence styles have optional matching walk gates. All walk gates include an aluminum reinforced frame. Walk gates come in both single and double width styles allowing for a variety of options.


POST & RAIL GATES

Single Gate Opening Widths

_		•	_									
Cata Stude	48"		72"		96″		120″		144"		192″	
Gate Style	Vinyl	Aluminum	Vinyl	Aluminum	Vinyl	Aluminum	Vinyl	Aluminum	Vinyl	Aluminum	Vinyl	Aluminum
2-Rail	~	✓	~	~	~	~	~	~		~		~
3-Rail	/	~	~	~	~	~	~	/		~		~
4-Rail	~	✓	~	~	✓	~	~	/		~		✓
Crossbuck	Gates not available in Crossbuck style. See 4-Rail.											


Double Gate Opening Widths

Gate Style	96"		144"		192″		240"		288"		384"	
Gate Style	Vinyl	Aluminum	Vinyl	Aluminum	Vinyl	Aluminum	Vinyl	Aluminum	Vinyl	Aluminum	Vinyl	Aluminum
2-Rail	~	✓	~	✓	✓	✓	~	~		~		✓
3-Rail	~	/	~	/	✓	✓	~	/		/		/
4-Rail	✓	/	~	/	~	~	~	~		V		/
Crossbuck	Gates not available in Crossbuck style. See 4-Rail.											



Aluminum Reinforced Frame

ALUMINUM FRAME GATES





DSI offers both Welded Aluminum Frame Gates and Adjustable Aluminum Frame Gates. These gates have a Powder Coated Aluminum Frame and vinyl in-fills designed for strength and durability.

ADJUSTABLE ALUMINUM FRAME GATES



Gate		ngle Ga ning W		Double Gate Opening Widths			
Style	72"	96″	120″	144"	192″	240"	
Designer Fence	•	•	•	•	•	•	
Superior	~	~	~	~	~	~	
Superior II	~	~	~	~	~	~	
Tri-Max II	~	~	~	~	~	~	

- · Powder Coated Aluminum Frame
- · Vinyl In-Fill
- · Aluminum 6" Posts (.185" Wall): Gate Posts
- · Gates available in 72", 84", & 96" heights

WELDED ALUMINUM FRAME GATES



Gate		Single ening			Double Gate Opening Widths				
Style	72"	84"	96"	120″	144″	168"	192″	240"	
Majestic II	~		~	~	~		~	~	
Superior	~	~	~	~	~	~	~	~	
Tri-Max II w/Vertical Topper	~		~	~	~		~	~	

- · Powder Coated Aluminum Frame
- · Vinyl In-Fill
- · Aluminum 6" Posts (.185" Wall): Gate Posts
- · Gates available in 72", 84" & 96" heights
- · Gate openings of 60" and 120" are available for some models and heights.

GATE HARDWARE

HINGES



Residential Hinge



Tru-Close Hinge



Commercial Hinge for Post & Rail or Aluminum Frame Gates



HD Adjustable Hinge for 1-1/2" Gate Side



Adjustable Bollard Hinge for 6-5/8" Round Posts



Mocha and Tan are available for **select** products. Please contact customer service for availability.

LATCHES



Residential Latch



Magna Latch Vertical Pull 6"



Magna Latch Vertical Pull 20-1/4"



Lokk Latch

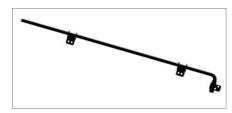


Lokk Latch Deluxe



Commercial Latch for Post & Rail

CANEBOLT



Canebolt (Drop Pin Kit)





ACCESSORIES IIIII



VINYL POST CAPS













individual product

pages for availability.

External Flat Cap

Gothic Cap

Ball Cap

Trim Cap

Internal Flat Cap (For Post & Rail)

MAGENA STAR POST CAPS

Magena Star Ornamental Low Voltage and Solar Lights. Visit magenastar.com for more information and to see additional styles.







Ornamental Solar 4"



Ornamental Low Voltage 5"



Ornamental Solar 5"







Mocha is available for **select** products. Please see individual product pages for availability.

TOOLS







Notching Tool



Rail Removers





DSI FAMILY OF PRODUCTS











